
This article was downloaded by: On: 23 January 2011 Access details: Access Details: Free Access Publisher Taylor & Francis Informa Ltd Registered in England and Wales Registered Number: 1072954 Registered office: Mortimer House, 37-41 Mortimer Street, London W1T 3JH, UK



## Journal of Carbohydrate Chemistry

Publication details, including instructions for authors and subscription information: http://www.informaworld.com/smpp/title~content=t713617200

Communication: Stereoselective Addition of Phenylsulfonylmethides and Methylmagnesium Halides to Pentodialdo-1,4-Furanoses

Kwan Soo Kim; Yeong Hee Ahn; Suk Bong Park; In Haeng Cho; Yung Hyup Joo; Byoung Hee Youn

To cite this Article Kim, Kwan Soo , Ahn, Yeong Hee , Park, Suk Bong , Cho, In Haeng , Joo, Yung Hyup and Youn, Byoung Hee(1991) 'Communication: Stereoselective Addition of Phenylsulfonylmethides and Methylmagnesium Halides to Pentodialdo-1,4-Furanoses', Journal of Carbohydrate Chemistry, 10: 5, 911 - 915

To link to this Article: DOI: 10.1080/07328309108543959 URL: http://dx.doi.org/10.1080/07328309108543959

# PLEASE SCROLL DOWN FOR ARTICLE

Full terms and conditions of use: http://www.informaworld.com/terms-and-conditions-of-access.pdf

This article may be used for research, teaching and private study purposes. Any substantial or systematic reproduction, re-distribution, re-selling, loan or sub-licensing, systematic supply or distribution in any form to anyone is expressly forbidden.

The publisher does not give any warranty express or implied or make any representation that the contents will be complete or accurate or up to date. The accuracy of any instructions, formulae and drug doses should be independently verified with primary sources. The publisher shall not be liable for any loss, actions, claims, proceedings, demand or costs or damages whatsoever or howsoever caused arising directly or indirectly in connection with or arising out of the use of this material.

COMMUNICATION

# STEREOSELECTIVE ADDITION OF PHENYLSULFONYLMETHIDES AND METHYLMAGNESIUM HALIDES TO PENTODIALDO-1,4-FURANOSES

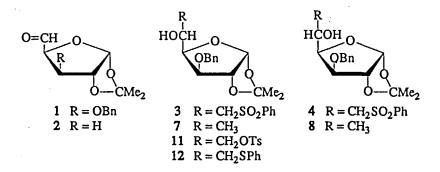
### Kwan Soo Kim\*, Yeong Hee Ahn, Suk Bong Park, In Haeng Cho, Yung Hyup Joo, and Byoung Hee Youn

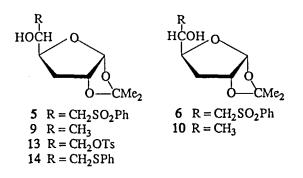
### Department of Chemistry, Yonsei University Seoul 120-749, Korea

#### Received September 18, 1990 - Final Form April 19, 1991

Additions of organometallics to chiral  $\alpha$ -alkoxy and  $\alpha$ , $\beta$ -dialkoxy carbonyl compounds have recently attracted a great deal of attention since this methodology has a great potential for the synthesis of a variety of polyoxy natural products such as macrolide antibiotics and polyether ionophores. Interpretation of the stereochemical outcome of the addition of organometallics to  $\alpha$ , $\beta$ -dialkoxy carbonyls, however, is rather complex and inconclusive' compared to that of  $\alpha$ -alkoxy carbonyls.<sup>2</sup>

The present communication reports the stereoselective addition of organometallics to two pentodialdo-1,4-furanoses, 1 and 2 which represent an  $\alpha$ , $\beta$ -dialkoxyaldehyde and an  $\alpha$ alkoxyaldehyde, respectively. Additions of organometallics to compound 1 have been reported by Hanessian,<sup>3</sup> Inch,<sup>4</sup> and Danishefsky.<sup>5</sup> We have also reported our own result that the counter cations are the major factor for affecting the stereochemistry at C-5 in the addition of phenylsulfonylmethides to compound 1.<sup>6</sup> In the continuation of our work, we





have further investigated the addition of phenylsulfonylmethides and methylmagnesium halides to pentodialdo-1,4-furanoses, 1 and 2 under various conditions.

The results are summarized in Tables 1-4. Each addition reaction produced a pair of *anti* and *syn* epimers.<sup>7</sup> The stereochemistry at C-5 of the adduct 3-10 was established by the synthesis of the authentic sample<sup>3</sup> of *anti* products through a stereochemically unambiguous synthetic route. Thus, authentic samples of 3 and 5 were prepared by the substitution of the tosyloxy group of 11 and 13 by thiophenoxide and subsequent oxidation

Entry	М	Solvent	Additive	Temp., C	Yield,%	Ratio,3/4
1	Li	THF	·····	-78	89	73/27
2	Li	THF		-40	80	68/32
3	Li	THF		0	91	73/27
4	Li	Et <sub>2</sub> O		-78	86	71/29
5	Li	TĤF	HMPA	-78	92	63/37
6	Li	THF	TMEDA	-78	90	70/30
7	Li	THF	ZnCl <sub>2</sub>	-78	88	67/33
8	Li	THF	ZnCl,/HMPA	-78	92	23/77
9	MgBr	THF	-	-78	85	95/5

TABLE 1. Addition of M<sup>+-</sup>CH<sub>2</sub>SO<sub>2</sub>Ph to Compound 1

TABLE 2. Addition of  $M^+CH_2SO_2Ph$  to Compound 2

Entry	М	Solvent	Additive	Temp., C	Yield,%	Ratio, <b>5/6</b>
1	Li	THF		-78	91	60/40
2	Li	THF	HMPA	-78	90	64/36
3	Li	THF	MgBr <sub>2</sub>	-78	85	63/37
4	Li	THF	ZnCl,	-78	82	59/41
5	Li	THF	ZnCl/HMPA	-78	30	17/83
6	MgBr	THF	-	-78	78	50/50

of the resulting sulfides 12 and 14 with  $SeO_2-H_2O_2^{6,9}$  respectively. And authentic samples of 7 and 8 were obtained by the reduction of compounds 11 and 13 with LiAlH<sub>4</sub>, respectively.

The present results indicate that the counter cation of the nucleophile strongly influences the outcome of the stereochemistry of the addition. As shown in Table 1, when the counter cation is magnesium, anti product 3 is highly favored over syn product 4 (entry 9) compared to lithium counter cation (entry 1). Therefore, it can be naturally assumed that  $Mg^{2*}$  favors  $\beta$ -chelation compared to Li<sup>\*</sup>. In the addition of phenylsulfonylmethide to compound 2 as shown in Table 2, however,  $Mg^{2*}$  afforded a mixture of 5 and 6 in an equal amounts (entry 6), while Li<sup>\*</sup> gave anti product 5 as the major isomer (entry 1). This result implies that  $Mg^{2*}$  chelates  $\beta$ -alkoxy oxygen more strongly than  $\alpha$ -alkoxy oxygen, yet the  $\alpha$ -chelation of  $Mg^{2*}$  is stronger than that of Li<sup>\*</sup>.

A remarkable result was obtained with zinc as the counter cation. Thus, when  $LiCH_2SO_2Ph$ , after treatment with HMPA and then with  $ZnCl_2$ , was added to compound 1 and 2, the ratio of *syn* products increased dramatically (entry 8 in Table 1 and entry 5 in

Entry	x	Solvent	Additive	Temp., C	Yield,%	Ratio <b>,7/8</b>
1	Br	THF		-78	68	54/46
2	Br	Et <sub>2</sub> O		-78	74	57/43
3	Br	Et <sub>2</sub> O		r.t.	68	37/63
4	Ι	Et <sub>2</sub> O		r.t.	80	35/65
5	Br	Et <sub>2</sub> O		reflux	72	30/70
6	Br	Et <sub>2</sub> O	ZnCl <sub>2</sub>	r.t.	75	23/77
7	I	Et <sub>2</sub> O	ZnCl <sub>2</sub>	r.t.	86	12/88
8	Br	Et <sub>2</sub> O	TiCl₄	-78	68	18/82
9	Ι	Et <sub>2</sub> O	TiCl <sub>4</sub>	-78	75	7/93

TABLE 3. Addition of CH<sub>3</sub>MgX to Compound 1

TABLE 4. Addition of CH<sub>3</sub>MgBr to Compound 2

Entry	Solvent	Additive	Temp., C	Yield,%	Ratio,9/10
1	Et <sub>2</sub> O		-78	65	50/50
2	Et <sub>2</sub> O		r.t.	80	35/65
3	Et <sub>2</sub> O	ZnCl <sub>2</sub>	r.t.	86	12//88
4	Et <sub>2</sub> O	TiCl₄	-78	75	7/93

Table 2) compared to the addition in the absence of either HMPA or  $ZnCl_2$ . This result suggests that  $Zn^{2+}$  strongly favors  $\alpha$ -chelation. Yet a substantial amount of *anti* products appears to be generated via a nonchelating Felkin model regardless of the counter cations since the addition to compound 2 containing no  $\beta$ -alkoxy group still affords more *anti* products than *syn* products as shown in Table 2.

A similar addition pattern is shown on addition of CH<sub>3</sub>MgX to compounds 1 and 2 though the ratio of *syn* products increased slightly compared to the addition of phenylsulfonylmethide. It was found that titanium is an even better  $\alpha$ -chelating counter cation than zinc providing *syn* products in high yields as shown in Tables 3 and 4. It is also noteworthy that the proportion of *syn* product 8 increased substantially with increasing reaction temperature and that CH<sub>3</sub>MgI afforded a little more *syn* product than CH<sub>3</sub>MgBr.

#### ACKNOWLEDGEMENT

We are grateful to Yonsei University for support of this work.

### **REFERENCES AND FOOTNOTES**

- For example, see : (a) K. Suzuki, Y. Yuki, and T. Mukaiyama, Chem. Lett., 1529 (1981); (b) J. Mulzer and A. Angermann, Tetrahedron Lett., 24, 2843 (1983); (c) K. Mead and T. L. MacDonald, J. Org. Chem., 50, 422 (1985); D. R. Williams and F. D. Klingler, Tetrahedron Lett., 28, 869 (1987).
- 2. For a review see : M. T. Reetz, Angew. Chem. Int. Ed. Engl., 23, 556 (1984).
- 3. M. L. Wolfrom and S. Hanessian, J. Org. Chem., 27, 1800 (1962).
- 4. T. D. Inch, Carbohydrate Res., 5, 45 (1967).
- S. J. Danishefsky, M. P. DeNinno, G. D. Phillips, R. E. Zelle, and P. A. Lartey, Tetrahedron, 42, 2809 (1986).
- K. S. Kim, J. K. Sohng, S. B. Ha, C. S. Cheong, D. I. Chung, and C. S. Hahn, Tetrahedron Lett., 29, 2847 (1988).
- 7. Yields and the ratio of epimers were determined by HPLC analyses. HPLC analyses were performed on Waters Associates  $\mu$ -Bondapak C<sub>18</sub> reverse phase columns by employing UV detectors. Epimers 9 and 10 were converted to UV active benzoate forms for the purpose of HPLC analyses.
- Compounds 3 and 4 : see reference 6. Compound 5 : TLC (SiO<sub>2</sub>, 4:6 hexane/ethyl acetate) R<sub>f</sub> = 0.30 ; mp 114 °C ; IR (neat) 3400, 1370, 1150 cm<sup>-1</sup> ; <sup>1</sup>H NMR (CDCl<sub>3</sub>) δ 1.30 (s, 1H), 1.47 (s, 3H), 1.66 - 2.44 (m, 2H), 2.83 - 3.70 (m, 3H), 3.90 - 4.50 (m, 2H), 4.75 (t, 1H), 5.76 (d, J = 3.5 Hz, 1H), 7.56 - 8.16 (m, 5H).

Compound 6 : TLC (SiO<sub>2</sub>, 4:6 hexane/ethyl acetate)  $R_f = 0.27$ ; IR (neat) 3400, 1360, 1150 cm<sup>-1</sup>; <sup>1</sup>H NMR (CDCl<sub>3</sub>)  $\delta$  1.30 (s, 3H), 1.47 (s, 3H), 1.73 - 2.27 (m, 2H), 3.25 - 3.58 (m, 3H), 3.92 - 4.42 (m, 2H), 4.65 - 4.93 (m, 1H), 5.80 (d, J = 3.5 Hz, 1H), 7.53 - 8.10 (m, 5H).

Compound 7 and 8 : see reference 4.

Benzoate of compound 9 : TLC (SiO<sub>2</sub>, 8:2:3 hexane/ethyl acetate/chloroform)  $R_f = 0.31$ ; mp 86 - 87 °C; <sup>1</sup>H NMR (CDCl<sub>3</sub>)  $\delta$  1.32 (s, 3H), 1.39 (d, J = 5.6 Hz, 3H), 1.54 (s, 3H), 1.62 - 2.32 (m, 2H), 4.25 - 4.45 (m, 1H), 4.73 (t, 1H), 5.07 - 5.38 (m, 1H), 5.85 (d, J = 3.7 Hz, 1H), 7.40 - 7.56 (m, 3H), 7.99 - 8.11 (m, 2H).

Benzoate of compound 10 : TLC (SiO<sub>2</sub>, 8:2:3 hexane/ethyl acetate/chloroform)  $R_f = 0.40$ ; mp 63 - 64 °C ; <sup>1</sup>H NMR (CDCl<sub>3</sub>)  $\delta$  1.32 (s, 3H), 1.38 (d, J = 6.4 Hz, 3H), 1.53 (s, 3H), 1.62 - 2.32 (m, 2H), 4.20 - 4.46 (m, 1H), 4.75 (t, 1H), 5.20 - 5.35 (m, 1H), 5.82 (d, J = 3.6 Hz, 1H).

All new compounds gave satisfactory microanalytical and spectral data.

9. K. S. Kim, H. J. Hwang, and C. S. Hahn, Bull. Korean. Chem. Soc., 10, 482 (1989).